



BC Forest Safety

Safety is good business

British Columbia Forest Safety Council (BCFSC) Bow Tie Analysis Overview Report

Type of Document Report

# **Project Name**

Bow Tie Analysis of Mobile Equipment-Pedestrian Interface in Sawmill Operations – Overview Report

Project Number 20210003

# Prepared By:

Kayleigh Rayner Brown, MASc, P.Eng.

## **Reviewed By:**

B. Laturnus C. Whelan

Obex Risk Ltd. 620 Nine Mile Drive, Suite 208 Bedford, NS, B4A 0H4 Canada T: 782-640-9555 www.obexrisk.com

## **Date Submitted**

June 1, 2022

This page is left intentionally blank

This page is for Content Controls that apply to this document. If no Content Controls apply, none will be listed.

# **Revision History**

Rev. No.	Date	Details of Rev.	Prepared By	Reviewed By	Approved By
DI	May 27, 2022		K. Rayner Brown	N/A	K. Rayner Brown
D2	June 1, 2022	Revisions from B. Laturnus	K. Rayner Brown	B. Laturnus	K. Rayner Brown
R1	June 1, 2022		K. Rayner Brown		K. Rayner Brown

## **Legal Notification**

This report was prepared by Obex Risk Ltd. for the account of British Columbia Forest Safety Council (BCFSC) for use by BCFSC and the Manufacturing Advisory Group (MAG).

Any use which a third party makes of this report, or any reliance on or decisions to be made based on it, are the responsibility of such third parties. Obex Risk Ltd. accepts no responsibility for damages, if any, suffered by any third party as a result of decisions made or actions based on this report.

## Disclaimer

This report makes no endorsements of the products, services or companies mentioned. Identification of a company's technology is for illustrative purposes and is not endorsement.

## **List of Distribution**

**Report Distributed To:** 

Bill Laturnus Senior Safety Advisor, Manufacturing BC Forest Safety Council

Cherie Whelan Director, SAFE Companies BC Forest Safety Council

Obex Risk Ltd. Quality System Checks		
Project No.: 20210003	Date: June 1, 2022	
Type of Document: Final	Revision No.: R1	
Prepared By: Kayleigh Rayner		
Brown, MASc, P.Eng.		
Reviewed By: B. Laturnus		

		List of Tablesvi	iii
		List of Figuresi	ix
		EXECUTIVE SUMMARY	X
		List of Abbreviations Usedx	ii
		Acknowledgementsxi	ii
1		INTRODUCTION	1
	1.1	Sawmills and Mobile Equipment-Pedestrian Interface Hazards	1
	1.2	Motivation for Conducting Bow Tie Analysis	2
	1.3	Objectives	2
	1.4	Scope	3
	1.5	Organization of Report	4
2		METHODOLOGIES	6
	2.1	Overview of bow tie analysis	6
	2.2	ME-PI bow tie workshop	7
	2.3	Evaluation of developed bow tie analysis	8
		2.3.1 Categorization with respect to hierarchy of controls and inherently safer design (ISD)	8
		2.3.2 Examination of barriers and threats 1	.0
3		BOW TIE ANALYSIS RESULTS AND DISCUSSION 1	.2
	3.1	Overview of developed bow tie analyses 1	.2
		Categorization of barriers with respect to the hierarchy of controls	
	3.3	Frequently used barriers and degradation factors1	.9
	3.4	Quantifying and categorizing threats 2	:5
	3.5	Summary of areas for improvement identified during workshop	0
4		LITERATURE REVIEW OF ME-PI HAZARDS IN OTHER INDUSTRIES	.4
5		RECOMMENDATIONS	.7
6		CONCLUSIONS	.9
		References5	0
		Appendix A : Barrier Type Count Report5	2

# TABLE OF CONTENTS

## LIST OF TABLES

Table 1. Definitions of bow tie analysis elements (CCPS/EI, 2018)
Table 2. Examples of ISD in the context of the ME-PI hazard
Table 3. Terms and definitions established and used in workshop
Table 4. Terms and definitions established and used in workshop continued 14
Table 5. Barrier count with respect to hierarchy of controls    15
Table 6. Overview of administrative barriers with ISD overtones
Table 7. Most frequently used barriers in ME-PI bow tie
Table 8. Evaluation of threats identified in lumber yard with respect to type ofpedestrian and type of threat
Table 9. Potential ISD options identified in ME-PI bow tie workshop
Table 10. Potential passive engineered controls identified in ME-PI bow tie workshop. 32
Table 11. Potential active engineered controls identified in ME-PI bow tie workshop 33
Table 12. Potential administrative controls identified in ME-PI bow tie workshop 34
Table 13. Potential administrative barriers with ISD overtones identified in ME-PIbow tie workshop
Table 14. Traffic engineering approaches from Horberry et al. (2003) categorizedwith respect to the hierarchy of controls.45

## LIST OF FIGURES

Figure 1. Generic bow tie analysis	6
Figure 2. Hierarchy of controls	9
Figure 3. Barrier overview of the frequently used barrier "Close off sections of the yard"	. 22
Figure 4. Barrier overview of the frequently used barrier "Direction and training to remove hearing protection while working in yard"	. 23
Figure 5. Barrier overview of the frequently used barrier "Wearing of high-visibility PPE and ensuring in good working order"	. 24

#### **EXECUTIVE SUMMARY**

This report provides an overview of a bow tie analysis of the mobile equipmentpedestrian interface (ME-PI) in sawmill operations. There have been numerous lossproducing incidents involving the ME-PI in sawmill operations that have led to injuries and fatalities. This work was undertaken to understand how incidents involving the ME-PI may occur, examine current safety measures (barriers) that are in place to prevent incidents from occurring, and identify potential opportunities to enhance existing barriers and include additional safeguards to improve risk reduction. This report also describes a subsequent analysis that was completed to evaluate the barriers with respect to the hierarchy of controls (the preferred order of risk reduction measures) and examine the threats to understand personnel and areas most affected by the ME-PI.

The bow tie analysis was developed in a workshop involving numerous personnel from sawmill operations on April 11<sup>th</sup> and 12<sup>th</sup> 2022 in Prince George. The information provided by the workshop participants formed the basis of the analysis. In the bow tie analysis for the lumber activities, there were 28 threats identified that encompass many types of pedestrians and mobile equipment operators. It was found that administrative controls, such as closing off sections of the yard while personnel are working in the area, procedures for the removal of hearing protection while working in the yard and wearing high-visibility personal protective equipment (PPE), are the most frequently used type of barrier currently implemented to manage ME-PI risk. It is recommended that opportunities to integrate other types of safeguards that are higher in the hierarchy of

#### INTERNAL USE ONLY

Х

controls, namely inherently safer design (ISD), active engineered and passive engineered, be explored.

During the bow tie workshop, areas for improvement were identified and other potential barriers to improve ME-PI risk reduction were discussed. These barriers included administrative controls such as updating safe work procedures and enhancing training, active engineered controls such as automatic gates and lights, passive engineered controls including the installation of barriers to separate pedestrians and mobile equipment, and ISD options including redesigning areas of the site to improve pedestrian and mobile equipment movement paths. Areas for future work include finishing bow tie analyses for log yard activities, as well as production and storage indoors.

## LIST OF ABBREVIATIONS USED

ADM	Administrative Control
ACT	Active Engineered Control
BCFSC	British Columbia Forest Safety Council
FLRA or FLHA	Field-Level Risk Assessment or Field-Level Hazard Assessment
ISD	Inherently Safer Design
MAG	Manufacturing Advisory Group
ME	Mobile Equipment
ME-PI	Mobile Equipment-Pedestrian Interface
MOC	Management of Change
PAS	Passive Engineered Control
PHA	Process Hazard Analysis
Pot. ADM	Potential Administrative Control
Pot. ACT	Potential Active Engineered Control
Pot. ISD	Potential Inherently Safer Design Control
Pot. PAS	Potential Passive Engineered Control
PPE	Personal Protective Equipment
SME	Subject Matter Expert
SOP	Standard Operating Procedure
SWP	Safe Work Procedure
WSBC	WorkSafeBC (Workers' Compensation Board of British Columbia)

#### ACKNOWLEDGEMENTS

Obex Risk Ltd. would like to thank each of the bow tie workshop participants, including production workers from the Manufacturing Advisory Group (MAG) companies and members of the MAG, for their active participation and contribution to the analysis. Obex Risk Ltd. also wishes to thank Cherie Whelan of the British Columbia Forest Safety Council (BCFSC) for arranging the project, and Bill Laturnus (BCFSC) for assistance with coordinating the onsite logistics of the bow tie workshop in Prince George, as well as workshop assistance.

Obex Risk Ltd. acknowledges funding from BCFSC to conduct this work.

#### **1** INTRODUCTION

This report summarizes a bow tie analysis that was conducted to evaluate the mobile equipment-pedestrian interface hazard in sawmill operations. This bow tie analysis was conducted with BC Forest Safety Council (BCFSC), production workers from the Manufacturing Advisory Group (MAG) companies, and members of the MAG.

The introductory chapter of this report provides an overview of the project as well as the motivation, scope of work and objectives of the work. The organization of this report document is also outlined.

#### **1.1** Sawmills and Mobile Equipment-Pedestrian Interface Hazards

Sawmills involve a wide range of mobile equipment, including forklifts, transport trucks, and loaders. There is also extensive pedestrian activity in a sawmill, including employees and contractors performing tasks like scanning loads, kiln spotting, clean up, maintenance, entering and leaving the sawmill site at shift change, and deliveries. The interaction of mobile equipment and pedestrians is referred to as the "mobile equipmentpedestrian interface" or ME-PI.

The ME-PI in sawmill operations presents the risk of loss-producing incidents that can lead to injuries and fatalities (BCFSC, 2022). The ME-PI was identified by the MAG as a key area of focus for the improvement of risk management.

#### INTERNAL USE ONLY

1

#### **1.2** Motivation for Conducting Bow Tie Analysis

Work was undertaken to conduct a bow tie analysis workshop, a type of process hazard analysis (PHA), for hazardous scenarios involving the ME-PI at sawmills. Bow tie analysis can improve the understanding of how incidents can arise, the barriers in place to prevent incidents from occurring, weaknesses in these barriers, and controls that are in place to help ensure barriers are more effective. The work also involved identifying areas for further investigation that may have the potential to enhance safety and address current issues. This workshop was a BCFSC initiative to support MAG and the sawmilling industry in BC. The results will be used to identify gaps and support the development of ME-PI safety resources for the industry.

#### 1.3 Objectives

The purpose of this work was to conduct a bow tie analysis workshop for hazardous scenarios involving the ME-PI at sawmills. Subsequent work was undertaken within this project to examine the bow tie to evaluate several aspects to support resource development. Following the bow tie workshop, the barriers identified have been analyzed with respect to the hierarchy of controls, which is the order of effectiveness and preferred order of consideration for risk reduction measures, beginning with inherently safer design (ISD), followed by passive equipment, active equipment and procedural (administrative) controls). This would improve the understanding of the types of barriers being used and their effectiveness. The most frequently used barriers were also identified to understand

how they may fail to help improve their reliability. The different threats, or scenarios, that could lead to an ME-PI incident, were examined to understand which duties and pedestrians are most affected by the ME-PI.

#### 1.4 Scope

The scope of the bow tie workshop was the hazard posed by mobile equipment to pedestrians in a sawmill. The physical scope of the bow tie analysis was the primary areas in a sawmill:

- Production (lumber yard),
- Log yard, and
- Shipping.

The analytical scope was the hazard of mobile equipment in a sawmill with the undesired event being a pedestrian incident involving mobile equipment.

The scope of the mobile equipment was:

- Forklifts,
- Loaders/Mobile Log Yard Equipment,
- Logging Trucks,
- Lumber Trucks,
- Dump Trucks,
- By-Product Trucks,
- Service & Delivery Vehicles,

- Light/Pickup Trucks,
- Employee Vehicles,
- Bob Cats (skid steers),
- ATVs, and
- Aerial Working Platforms.

The scope of pedestrians was:

- Employees,
- Contractors, and
- Visitors.

#### **1.5** Organization of Report

The report structure is as follows:

Section 1 provides an overview of the ME-PI hazard in sawmills, and the scope, motivation, and objectives for conducting a bow tie analysis workshop.

Section 2 provides an overview of bow tie analysis, the ME-PI workshop that was conducted, and the evaluation of the developed bow tie analysis.

Section 3 highlights the bow tie analysis results and describes the evaluation of the ME-PI bow tie analysis with respect to the hierarchy of controls, common barriers, the identified threats, and identified areas for improvement.

Section 4 outlines a literature review of the management of ME-PI hazards in other industries.

Section 5 provides an overview of recommendations based on the current analysis for addressing risk reduction of the ME-PI hazard in sawmills.

Chapter 6 outlines conclusions of this report.

#### 2 METHODOLOGIES

This chapter provides an overview of bow tie analysis, the ME-PI bow tie workshop that was held, and the methodologies used to evaluate the developed bow tie analysis.

#### 2.1 Overview of bow tie analysis

Bow tie analysis (also known as a bow tie diagram) is PHA tool. Bow tie analysis demonstrates and communicates how different scenarios and conditions can lead to the loss of control of a hazard and lead to consequences. Figure 1 is a generic bow tie analysis to illustrate the structure. The elements of a bow tie analysis are shown in Figure 1 and are as follows: hazard, top event, threat, prevention barrier, consequence, mitigation barrier, degradation factor and degradation control. The definitions of the bow tie analysis elements are outlined in Table 1.

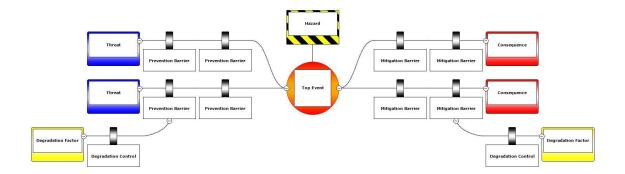


Figure 1. Generic bow tie analysis

rr	
Hazard	An operation, activity, or material with the potential to cause
	harm to people, property, the environment, or business; a source
	of harm
Top Event	Within the bow tie diagram, a central event between a threat and
	a consequence corresponding to the loss of containment or loss
	of control of the hazard
Threats	A possible initiating event that can result in a loss of control or
	containment of a hazard (the top event)
Consequences	The undesirable result of loss of containment or control (top
	event); usually measured are health and safety effects,
	environmental impacts, loss of property and business interruption
Barriers	A control measure that on its own can prevent a threat
	developing into a top event (prevention barrier) or can mitigate
	the consequence of a top event after it has occurred (mitigation
	barrier). A barrier must be effective, independent and auditable.
Degradation	A situation, condition, defect, or error that compromises the
Factors	function of a main pathway barrier by defeating it or degrading its
	effectiveness.
Degradation	Measures that help prevent the degradation factor from impairing
Controls	the barrier. They lie on the pathway connecting the degradation
	threat to the main pathway barrier.

## 2.2 ME-PI bow tie workshop

The ME-PI bow tie was held on Monday April 11th and Tuesday April 12th for two daily eight-hour sessions. The workshop was held in-person in Prince George, BC. It involved a group of eight diverse subject matter experts, including mobile equipment operators, maintenance personnel, heavy equipment mechanics, health and safety specialists, supervisors, and managers. The workshop was led by K. Rayner Brown (Obex Risk Ltd.), who was facilitator and scribe. Workshop assistance was provided by B. Laturnus (BCFSC Senior Safety Advisor, Manufacturing). Following the workshop, further analysis was undertaken by B. Laturnus to add additional information (including frequently occurring barriers, and degradation factors and controls) to the bow tie based on experience and expertise with sawmill operations. The bow tie was then provided to K. Rayner Brown for further evaluation.

#### 2.3 Evaluation of developed bow tie analysis

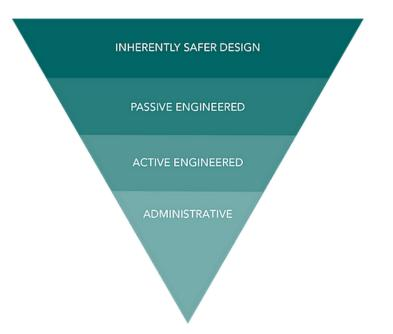
After the bow tie analysis underwent review for quality and completeness, it was evaluated with respect to several areas. These areas include the hierarchy of controls, barrier frequency, threat category and frequency, as well as potential areas for improvement.

# 2.3.1 Categorization with respect to hierarchy of controls and inherently safer design (ISD)

The hierarchy of controls (Figure 2) is the preferred order of risk reduction measures. In order of preferred consideration and effectiveness, these are: ISD, passive engineered, active engineered and administrative. ISD focusses on the elimination of hazards and treatment of hazards at the source, rather than relying on only add-on equipment and procedures (Kletz and Amyotte, 2010). Effective risk reduction involves the implementation of ISD, engineered equipment, and procedural measures (Amyotte and Khan, 2020).

#### INTERNAL USE ONLY

8



#### Figure 2. Hierarchy of controls

ISD is based on four principles – minimization, substitution, moderation, simplification. In the context of the ME-PI hazard, ISD is a component of the risk reduction strategy. Horberry et al. (2003) outlines traffic engineering interventions based on the hierarchy of controls:

- Eliminate or minimize the ME-PI hazard by redesigning the site and improving the worksite so ME does not come into contact with pedestrians.
- 2. Install barriers between ME and pedestrians.
- Improve warnings and markings, visibility and rules where ME and pedestrians occupy the same space.

While Horberry et al. do not explicitly name ISD, eliminating ME-PI hazards by worksite redesign is aligned with ISD.

Examples of ISD in the context of the ME-PI hazard are outlined in Table 2.

ISD Principle	Example
Minimization	Redesign areas and worksites to minimize or eliminate the presence of pedestrians in the proximity of mobile equipment
Substitution	Use alternate process methods that eliminate or minimize the use or presence of mobile equipment or pedestrians
Moderation	Relocate activities involving pedestrians away from the location of mobile equipment
Simplification	Redesign processes and equipment to make it difficult or impossible to produce a hazardous scenario due to operating or maintenance error

Table 2. Examples of ISD in the context of the ME-PI hazard

Within the scope of this work, the barriers identified in the bow tie analysis were categorized with respect to the hierarchy of controls. The following questions were addressed:

- Is there any existing ISD barriers currently being used?
- Are there administrative (procedural) barriers with ISD overtones? (For example, minimization of pedestrians or ME through administrative means)

## 2.3.2 Examination of barriers and threats

The identified barriers were also examined to determine the following:

 What are the most frequently used barriers? What are the degradation factors for them? By understanding how frequently used barriers fail, these degradation factor controls (e.g., training, auditing, alarms) could be targeting for additional efforts to ensure reliability and effectiveness. The threats identified in the bow tie analysis were also evaluated, including quantifying (e.g., number identified) and categorizing them.

#### **3** BOW TIE ANALYSIS RESULTS AND DISCUSSION

This section is an overview of the results of the bow tie analysis, with a focus on the hazard "Mobile equipment-pedestrian interface within lumber activities." BCFSC personnel have the comprehensive bow tie analysis files in BowTieXP and Visio format. Excerpts of the bow tie analysis are shown here for illustrative purposes. The bow tie analyses in tabular format is found in Supplementary Material A and Supplementary Material B generated using a BowTieXP Hazard Report.

#### **3.1** Overview of developed bow tie analyses

There were three hazards identified in the workshop that were defined based on the location of the ME-PI within the sawmill, which established the physical scope for analysis. The hazards were:

- Mobile equipment-pedestrian interface within lumber activities
- Mobile equipment-pedestrian interface within log activities
- Mobile equipment-pedestrian interface within production and storage indoors

The top event identified was "Mobile equipment-pedestrian incident." During the bow tie workshop, the bow tie with the hazard "Mobile equipment-pedestrian interface within lumber activities" was focussed on based on prioritization within the workshop time. During the bow tie workshop, the threats associated with the hazard "mobile equipment-pedestrian interface within log activities" were identified and preliminary evaluation of prevention barriers was completed. The bow tie analysis for the

hazard "Mobile equipment-pedestrian interface within production and storage indoors" was not completed but was identified as a priority for future evaluation. Completion of the analyses associated with both the log activities, as well as production and storage indoors, is outlined in Section 5 Recommendations.

During the workshop, definitions were established for some terms, which are outlined in Table 3.

Term	Definition
Service providers/vendors	Routine authorized personnel, including waste removal, steel, recyclers, vacuum trucks
Upset condition	A non-routine or unplanned yard incident. Anything that may not have a written procedure. Includes: - spilled load - broken machine - burned out light replacement - broken water main - investigation - reactionary activities
Yard pedestrian	Personnel authorized to conduct activities outside of pedestrian controls zones. Includes: - kiln attendant - strip stacker - clean up - supervisors - pipe fitters - fire protection - security - maintenance

Table 3. Terms and definitions established and used in workshop

Term	Definition
Incident	An ME-PI incident includes all struck by incidents involving mobile equipment and pedestrians (e.g., struck by load, rock, board), not only pedestrian struck by mobile equipment. Incidents also include lumber going through wall (domino or cascade effects).

#### Table 4. Terms and definitions established and used in workshop continued

## 3.2 Categorization of barriers with respect to the hierarchy of controls

The bow tie analysis was examined to determine the following:

- What is the most common type (ISD, passive engineered, active engineered or administrative)?
- Are there currently any existing ISD barriers?
- Are there administrative barriers with ISD overtones (e.g., minimization of

personnel or ME through administrative means)?

To determine the number of barriers identified in the bow tie analysis, a Barrier Type Count report was run in BowTieXP. The barrier count with respect to barrier type categorization is outlined in Table 5<sup>1</sup>. The complete report is found in Appendix A. There were a total of 1138 barriers identified in the bow tie analysis, including degradation factor controls, in both the bow tie for the lumber yard as well as the log yard. Of such,

<sup>&</sup>lt;sup>1</sup> These values were calculated based on the qualitative categorization of the barriers with respect to the hierarchy of controls. Best efforts were made to accurately quantify the barriers, but there may be some minor error due to limited analysis methods.

851 of them are administrative, 2 are active engineered, 7 are passive engineered, and 1

are ISD.

Barrier Type	Count (Barrier and Degradation Factor Control)
Administrative	851
Active Engineered	2
Inherently Safer Design	1
Passive Engineered	7
Administrative with ISD Overtones	49
Potential Administrative	156
Potential Active Engineered	5
Potential Passive Engineered	20
Potential Inherently Safer Design	6
Potential Administrative with ISD overtones	41
Total Barrier Count	1138

The barrier type count outlined in Table 5 shows that most current risk reduction strategies are administrative. Administrative barriers are the least preferred and least effective controls as shown in the hierarchy of controls (Figure 2). It is recommended that opportunities to implement barriers higher on the hierarchy (ISD, passive engineered, active engineered) be assessed. Section 3.5 outlines areas for improvement and potential additional controls for consideration that were identified during the workshop.

A challenge that can arise with administrative barriers is when the degradation factor controls are also administrative. This arrangement could lead to some difficulty ensuring the reliability and effectiveness of the barrier as administrative controls are least effective and least preferred as they rely on human input. It is recommended that when administrative barriers are being used, the degradation factor controls be examined and opportunities to implement degradation factor controls that are higher on the hierarchy (ISD, passive engineered, active engineered) be evaluated and implemented.

Another barrier type seen in Table 5 that was used for categorization was "administrative with ISD overtones." This refers to barriers that have features of one of the ISD principles but are implemented using administrative means. An example of this is optimizing scheduling to minimize ME-PI interactions, such as postponing activities for when forklifts would not be in yard or scheduling kiln activities during less busy and congested times. This is an administrative control with ISD overtones - it is the ISD principle of minimization (reduced/minimized ME traffic during pedestrian activities) achieved through the administrative procedure of scheduling. Other examples of barriers that are administrative with ISD overtones are outlined in Table 6.

Administrative Barrier with ISD Overtones	Additional Information and Discussion
Designated routes for specific deliveries	Depending on how this alternate route is established, this could be ISD. If the route was designed so that these pedestrians could not interact with ME, it could be ISD. If it is designated using tools like signage and communications, it is administrative.
Scheduled deliveries during off-peak traffic times (e.g., shift change) and communications around preventing additional traffic. Including "Note to Seller" with directions for times of delivery.	This is administrative with ISD overtones - it is minimization (traffic during deliveries is reduced/minimized); the result is reduced ME achieved through administrative means.

 Table 6. Overview of administrative barriers with ISD overtones

Administrative Barrier with Additional Information and Discussion		
ISD Overtones		
Use of digital radios to improve coverage	While this may have overtones of ISD (substitution), fundamentally the barrier is still a radio, which is administrative	
Scheduled activities to minimize ME-PI interactions. Optimized scheduling and consider postponing activities for when forklifts would not be in yard. Efforts to relieve congestion (e.g., schedule kiln activities during less busy/congested times, or scheduled for off-peak days)	The comment above regarding delivering during off- peak traffic times is relevant for this barrier. This barrier is administrative with ISD overtones. It is the principle of minimization where the result is reduced ME achieved through administrative means	
Designated loading zones and designated tarping areas	<ul> <li>This is administrative with ISD overtones (moderation) if administrative means (e.g., signage, directions) are used to achieve the designated area and create an increased distance between pedestrians and ME.</li> <li>If the worksite was designed in such a way that ME could not go into a designated pedestrian area, or pedestrian activities could not take place outside of the specified area, this barrier would be ISD (moderation).</li> </ul>	
Designated loading zones separated from where truck drivers wait	This is administrative with ISD overtones (moderation) if an increased distance between pedestrians in a waiting area and ME is achieved through administrative means (e.g., signage, directions). If the worksite was designed in such a way that drivers could not be within the loading zone, would be ISD (moderation).	
Consider relocating muster <sup>2</sup> areas to eliminate ME-PI	This is administrative with ISD overtones (moderation) if the area is designated through administrative means (e.g., signage, training); the result is increased distance between pedestrians and ME.	

Table 5. Overview of administrative barriers with ISD overtones continued

<sup>&</sup>lt;sup>2</sup> In the context of mobile equipment, muster areas refer to mobile equipment parking areas (rather than muster stations used in emergency response).

Administrative Barrier with ISD Overtones	Additional Information and Discussion
Consider if forklifts may park elsewhere rather than at mobile shop (e.g., at other specific areas, such as the planar)	This is administrative with ISD overtones (moderation) if the parking lot is designated through administrative means (e.g., signage, directions); the result is increased distance between pedestrians and ME.
Designated walkway for pedestrians	If a given walkway was able to be designed in such a way that ME did not interact with it, and pedestrians could not leave it or avoid using it, would be ISD (minimization). A marked (designated) crosswalk through an ME path is administrative, not ISD.
Minimized traffic through parking lots (e.g., parking areas not used for through traffic)	If the parking lot was designed in such a way so that through traffic was not possible, would be ISD. If it implemented using signage and communication, it is administrative; ME is reduced using administrative means.
Lumber storage inside is considered a no pedestrian zone	These are administrative barriers with ISD overtones (minimization); the result is reduced ME traffic in a given area using administrative means.
Inside storage closed off to perform a given task and temporary barriers are used to indicate that someone is working there (e.g., beams, piping on stands, pickups, sandwich boards)	
Drivers fuel up during slow time of shift (reduce congestion and backlog at fuel pumps).	
Minimized/controlled deliveries (on case-by-case basis) to only fuel, parts, lube and grease, and other bulk consumables; other deliveries are sent to warehouse and picked up.	

Table 5. Overview of administrative barriers with ISD overtones continued

Administrative Barrier with ISD Overtones	Additional Information and Discussion
Single direction traffic (i.e., pedestrians expecting vehicle to come in one way)	Administrative with ISD overtone of the principle of simplification.
	If the space was designed in such a way that it would be impossible for ME to go in the wrong way and pedestrians are not in movement path, would be ISD.

Table 5. Overview of administrative barriers with ISD overtones continued

There was one barrier identified that was categorized as ISD ("Consider yard design of where personnel are on the ground; avoid stacking in area") in the preliminary bow tie analysis work on the ME-PI hazard in log yard activities. This demonstrates that there is the need to examine and assess ISD options. One approach to this is conducting an ISD workshop (Disclaimer: this is a service provided by the author, Obex Risk Ltd.). An ISD workshop would involve examining the worksite and assessing opportunities to identify ISD options and apply minimization, substitution, moderation, and simplification.

#### **3.3** Frequently used barriers and degradation factors

The bow tie analysis was examined to determine what barriers are most frequently used, as well as the associated degradation factors. Using the BowTieXP reports, a "Flat barrier report with customizable columns" was run, which produced an Excel spreadsheet. The barriers were sorted and tabulated by Excel. The most frequently used barriers and associated degradation factors are outlined in Table 7. They include:

- Close off sections of the yard (using barriers beams, piping on stands, pickups, sandwich boards) to perform that task and indicate that someone is working there,
- Direction and training to remove hearing protection while working in yard, and
- Wearing of high-visibility PPE and ensuring in good working order.

Each of these barriers are administrative. Figure 3 to 5 are barrier overviews of these most frequently used barriers. Note that barriers that appear with the orange marking were added by B. Laturnus following the workshop. These additions were based on the information provided in other sections of the bow tie analysis.

It is also important to note that many barriers can be degraded by external factors including poor road conditions (e.g., slippery conditions increasing stopping distance, or potholes that may cause load upset) and environmental conditions (e.g., heavy snow on ground, nighttime, bright sun, fog, rain) which can reduce visibility and make loads slippery.

## Table 7. Most frequently used barriers in ME-PI bow tie

Barrier	Barrier Count	Degradation Factor
Close off sections of the yard	18	ME not available to relocate barriers as pedestrian move areas.
(using barriers - beams, piping on		
stands, pickups, sandwich boards)		Closes off larger section of yard and could create scheduling problems
to perform that task and indicate		with areas. Could increase congestion in other areas.
that someone is working there		
		Cross-shift communication breakdown - shift change, ME does not
		know what activities are being performed in area.
		Barrier not available or cannot be found or broken.
		Barricades difficult to see due to weather conditions (e.g., snow).
		ME moves barricade and not authorized.
Direction and training to remove	7	Hearing protection not removed.
hearing protection while working		
in yard.		Hearing loss/impairment.
		Hearing protection needed to perform task.
Wearing of high-visibility PPE and	4	Pedestrian not wearing high-visibility or not effective anymore (worn
ensuring in good working order		out or dirty)

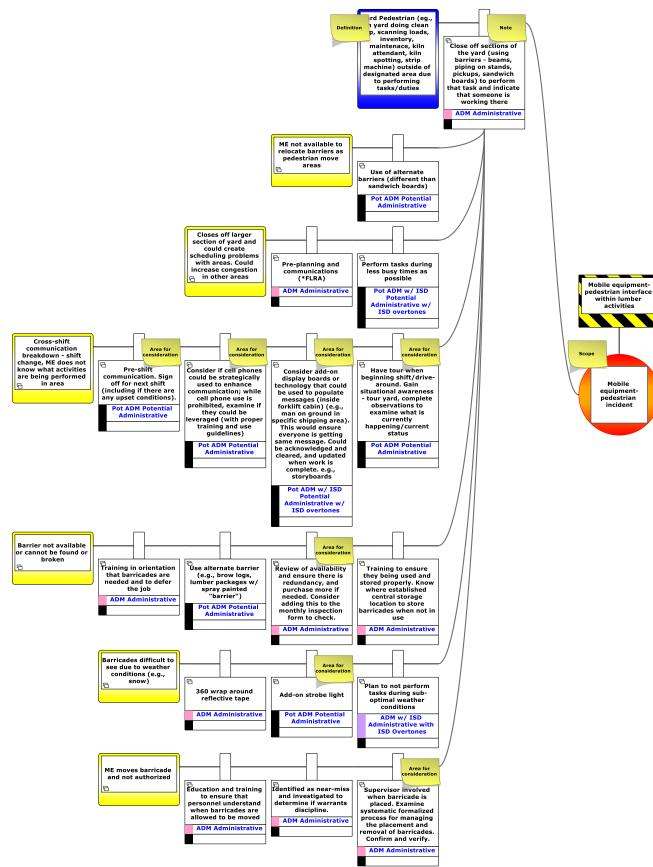


Figure 3. Barrier overview of the frequently used barrier "Close off sections of the yard"

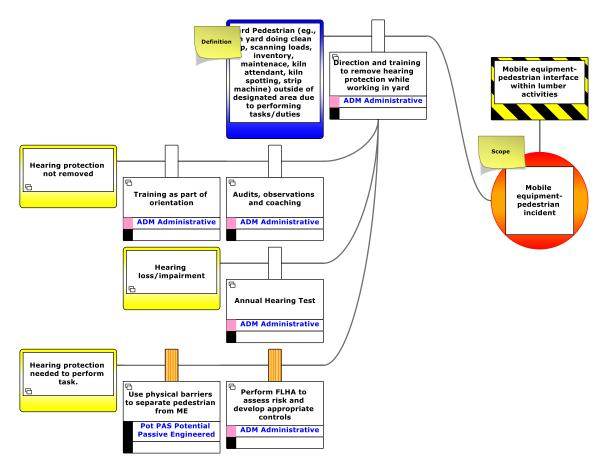


Figure 4. Barrier overview of the frequently used barrier "Direction and training to remove hearing protection while working in yard"

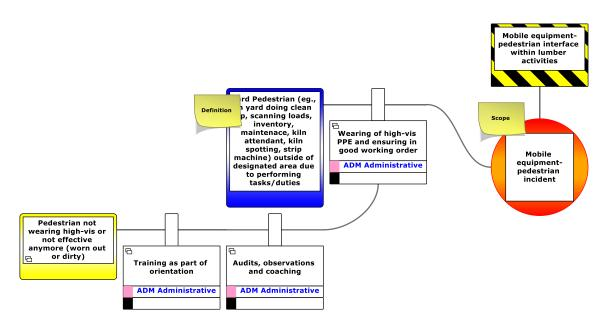


Figure 5. Barrier overview of the frequently used barrier "Wearing of high-visibility PPE and ensuring in good working order"

#### 3.4 Quantifying and categorizing threats

The threats identified in the lumber yard were examined to improve understanding of the types of pedestrians (based on general location and duties) and areas most involved with ME-PI. There were 28 different threats identified in the bow tie analysis for the lumber activities; this large number of threats could be attributed in part due to the large number of different pedestrians and mobile equipment performing different tasks. The ME-PI hazard is heavily influenced by human factors and the actions of both ME operators and pedestrians, which also attributes to the complexity of the analysis.

In Table 8, an overview of the threats identified in the lumber yard are examined with respect to the type of pedestrian and type of threat. In Table 8, "ME threats" refers a threat that is explicitly involving a named piece of ME (e.g., ME is being operated and poses a risk to any pedestrian in the area). "Pedestrian threats" refer to a threat explicitly involves the presence of a pedestrian in the specified area that could be affected by any ME that could be in the area. The types of pedestrians that are most affected based on the frequency of appearance in Table 8 are:

- Yard pedestrian,
- ME operators becoming pedestrians,
- Mobile shop pedestrians, and
- Kiln personnel.

## INTERNAL USE ONLY

To visualize and improve understanding of the specific areas of the sawmills that are most impacted by the ME-PI hazard, it is recommended that each operation review their site plan map and identify the locations of the threats listed in Table 8 in their facilities.

Threat	ME Threat	Pedestrian Threat	Type of Pedestrian Involved
Yard Pedestrian (e.g., in yard doing clean up, scanning		Х	Yard
loads, inventory, maintenance, kiln attendant, kiln			
spotting, strip machine) outside of designated area due			
to performing tasks/duties			
Pedestrian in yard performing duties during upset		Х	Yard
conditions (e.g., millwright, cleanup, spilled load,			
electrician, heavy duty mechanic, maintenance,			
pipefitter, etc.)			
Kiln spotter conducting kiln activities	Х	Х	Kiln
Contractors (service contractors working on rail,	X	Х	Contractor
mechanical, electrical, CN Rail, renovators)			
Contractors for longer term capital projects	Х	Х	Contractor
Service providers/vendors ME (e.g., delivery to mobile	X	Х	Contractor
shop, fuel, custodians, parts)			
Residual truck drivers (sawdust, chips) becoming	Х	Х	ME operator becoming
pedestrians when performing tasks (e.g., tarping station,			pedestrian
ropes, loading at bins, discussions while entering office)			
Forklift operators become pedestrians when getting out	X	Х	ME operator becoming
of forklift to perform duties, like blocking, setting up the			pedestrian
load, dropped board pick up			
Lumber truck drivers becoming pedestrians (during	X	Х	ME operator becoming
lumber truck loading, tarping)			pedestrian
Pedestrians in car loading area (finished lumber onto	X	X	Car loading
railcars) (e.g., scanning, strapping, tallyman)			
Pedestrians near rails performing maintenance	Х	X	Rail
Unauthorized personnel passing at rail	Х	X	Rail

Threat	ME Threat	Pedestrian Threat	Type of Pedestrian Involved
Pedestrian in yard from public (e.g., walking trails)		Х	Unauthorized
During an evacuation (e.g., fire, other emergency), all		Х	All personnel onsite
personnel would be leaving at nearest exit into the yard			
Pedestrian activity at mobile shop, pre-and post-shift,		Х	Mobile shop pedestrians
fueling, mechanics, inspections, steam cleaning, tire			
deliveries, adjacent parking lot			
Wash bay area (blowdown activities) involving forklifts	X	Х	Personnel in wash bay area
and all ME			
Internal Company Authorized Site Visitors		Х	Visitor
External Authorized Site Visitors for Tour (e.g., Aon,		Х	Visitor
WorkSafeBC, vendors)			
Forklift conducting activities (e.g., pulling load) and	X		Yard
causes upset condition (e.g., knocks over load) and			
pedestrian (e.g., in bay area) is in area			
Personnel could have medical emergency/be in medical	X		Could affect anyone who
distress and could have runaway ME			operates ME onsite
Employee parking lots: snow clearing, sanding, chip	X	Х	All personnel onsite
trucks - could be main access to finished yard			
ME performing other tasks outside of routine/normal	X	Х	All personnel onsite (since
operating areas (intermittent/non-routine activities)			these are activities that take
(e.g., snow clearing, sanding, graders, deliveries, water			place across site)
trucks for dust mitigation)			
Mechanical malfunction (brake failure, driveshaft, e.g.)	Х		Could affect anyone onsite
and that causes a runaway forklift			
Pedestrian crossing to walk from one area to another in		Х	Could affect anyone onsite
designated walkway (from parking lot to planar)			

Table 7. Evaluation of threats identified in lumber yard with respect to type of pedestrian and type of threat continued

Threat	ME Threat	Pedestrian Threat	Type of Pedestrian Involved
Residual trucks driving through yard	Х		Yard
Lumber or consumable storage indoors/sheds -		Х	Indoors
pedestrians inside performing activities (e.g., transferring			
wrap, kiln strips, tallying)			
Small forklifts inside building	Х		Indoors
High rough or finished inventories reduces visibility and	Х	X	Yard

Table 7. Evaluation of threats identified in lumber yard with respect to type of pedestrian and type of threat continued

maneuverability in yards

## 3.5 Summary of areas for improvement identified during workshop

This section summarizes other findings from the workshop including identified challenges and areas for improvement that were identified by workshop team. There were several potential areas for improvement to improve risk reduction that were discussed during the workshop. Areas for consideration include:

- At the mobile shop, reconfigure areas to have designated walkways.
- Create more room to have parking along wall, as well as away from pedestrian areas.
- Re-organize aspects of the site to make it easier to establish eye contact and facilitate more predictable behaviour.
- Move less frequently used equipment (such as spares) and create priority parking; optimize and prioritize the space for use.
- Look at opportunities to redesign and re-engineer to reduce mobile equipment and pedestrian interaction.
- Consider where muster stations (mobile equipment parking areas) are located to help reduce risk.
- Consider the use of a photo-eye system that illuminates a light path on the floor indoors.

Other general considerations and areas that could be examined to improve include:

 For designated parking areas, they should be examined to ensure they are level and flat.

- An evaluation to avoid a given area if a truck is in the vicinity should be completed.
- For the threat "Residual truck drivers (sawdust, chips) becoming pedestrians when performing tasks," and barrier "SWPs: driver in designated area or remain in truck (depending on company policy)," consider ways to address challenges associated with the degradation factor "Drivers can show up onsite unannounced to pick up, can be companies unfamiliar with sites. Buyer of chips coordinates drivers, and not communicated with plant." Additionally, confirm what the driver should do during loading and determine if the SWP either allows them to be on ground or in cab.
- Consider changing procedure for wearing of high-visibility apparel; a potential option is that all PPE is required beyond a certain point, which would include having to wear it in designated walkways.
- Consider decreasing or updating the posted speed limit to be more appropriate for high traffic areas (e.g., less than 20km/hr).
- For the threat "Mechanical malfunction (e.g., brake failure, driveshaft) that causes a runaway forklift," a potential barrier for consideration is "Hydraulic lockout (on some equipment) if available."

Potential barriers and additional controls that could be explored and considered were documented are summarized in Table 9 to 12 which are organized with respect to the hierarchy of controls. Potential barriers outlined in Table 9 to 12 that were identified include ISD, passive engineered, active engineered, and administrative controls. It is

## INTERNAL USE ONLY

recommended that operations consider ISD options first, followed by passive engineered,

active engineered, and administrative.

Potential ISD barriers that were identified in the workshop are outlined in Table 9 with

respect to the ISD principle.

Barrier	ISD Principle
Consider self-shading windshields -	Substitution
sunlight/photo sensitive to darken	
Engineering to redesign and re-route to	Moderation or minimization depending
re-locate pedestrian activity at mobile	on approach/implementation
shop, mill entrances, as well at wash bay	
area performing blowdown activities	
Pedestrian activity at mobile shop;	Moderation
designated walkway for pedestrians -	
more space would allow for a redesign so	
pedestrians can go directly to equipment	
Complete inventory check and remove	Minimization
unnecessary equipment that is not	
needed	
Examine relocation of loading wall to	Moderation
create physical distance between ME and	
pedestrians	

Potential passive engineered barriers that were identified in the workshop are outlined

in Table 10.

Table 10. Potential passive engineered controls identified in ME-PI bow tie work	shop
--	------

Barrier	Comment
Consider adding speed bumps in area to slow down ME	
Consider designing an area on equipment to keep or store wheel chocks so wheel chocks are available for use to prevent runaway equipment should there be a mechanical failure.	Note: The use of wheel chocks is administrative (requires human action)

# Table 10. Potential passive engineered controls identified in ME-PI bow tie workshop continued

Barrier	Comment
Use of protective physical barriers to shield	(Note: these passive engineered
and separate pedestrians from ME and alert	physical barriers are different than
ME operators of personnel in area. For	barriers like sandwich boards or
example, consider a physical barrier for truck	pylons that are placed as needed by
on wall.	personnel, which are administrative.
	These protective physical barriers are
	added-on and may regarded as
	permanent – e.g., wall, cement
	blocks - and do not require human
	input beyond installation).

Potential active engineered barriers that were identified in the workshop are outlined in

Table 11.

## Table 11. Potential active engineered controls identified in ME-PI bow tie workshop

Barrier	Comment
Automatic gates and lights	This is a degradation factor control for
	the barrier "Gates (and maybe add-on
	activated lights" for the threat
	"Pedestrian crossing to walk from one
	area to another in designated walkway
	(from parking lot to planar)"
Speed governors applied to some	This is a degradation factor control for
equipment	the barrier "Designated crossing area
	(people are told to cross there)" for the
	threat "Pedestrian crossing to walk
	from one area to another in designated
	walkway (from parking lot to planar)"

Potential administrative barriers that were identified in the workshop are outlined in

Table 12.

Barrier	Threat or Consequence	Comment
Consider photo eye system - automatic light or sound activated	This is a degradation factor control for the barrier "Gates (and maybe add-on activated lights" for the threat "Pedestrian crossing to walk from one area to another in designated walkway (from parking lot to planar)"	This is an administrative control as the photo eye system does not stop pedestrians or forklifts – the system may increase driver awareness, but aversive operator action is required.
Install flashing speed detector/radar display	This is a degradation factor control for the barrier "Designated crossing area (people are told to cross there)" for the threat "Pedestrian crossing to walk from one area to another in designated walkway (from parking lot to planar)"	This is an administrative control as the system does not stop pedestrians or forklifts – the system may increase awareness, but human action is required.
Include in SWP to remove vehicle key but keep running light	Pedestrian in yard performing duties during upset conditions (e.g., millwright, cleanup, spilled load, electrician, heavy duty mechanic, maintenance, pipefitter, etc.)	This is a degradation factor control for the barrier "Park pick-up truck or forklift with strobe light flashing in bay where task being performed"

 Table 12. Potential administrative controls identified in ME-PI bow tie workshop continued

Barrier	Threat or	Comment
	Consequence	
Consider using technology that can indicate the operator is out of the machine and send notice to other operators in the area at the push of a button	This is a degradation factor control for the barrier "Ensure that forklift operator calls other ME operators on radio to inform they are out of their machine doing work" for the threat "Forklift operators become pedestrians when getting out of forklift to perform duties, like blocking, setting up the load, dropped board pick up)"	
Use an audible indication manually activated by pedestrian that would send sound to forklift operator	Pedestrian crossing to walk from one area to another in designated walkway (from parking lot to planar)	This is a degradation factor control for the barrier "Designated crossing area (people are told to cross there)"
Use of wheel chocks and/or pylons	Pedestrian in yard performing duties during upset conditions (e.g., millwright, cleanup, spilled load, electrician, heavy duty mechanic, maintenance, pipefitter, etc.)	This is a degradation factor control for the barrier "Park pick-up truck or forklift with strobe light flashing in bay where task being performed"
Add annual orientation responsibilities to person responsible for lumber trucks	Lumber truck drivers becoming pedestrians (during lumber truck loading, tarping)	This is a degradation factor control for the barrier "Annual orientations"

Barrier	Threat or	Comment			
	Consequence				
Add annual tour to SMS calendar	Harm to personnel: Injury or death of personnel	This is a degradation factor control for the barrier "First Responders routinely visit site to become familiar (regulated at least annually)"			
Consider additional communications, like sandwich board, that indicates pedestrian is on ground	Lumber truck drivers becoming pedestrians (during lumber truck loading, tarping)				
Consider use of sandwich boards (e.g., high-visibility signage to communicate personnel are in area and can be easily relocated as activities shift position in yard)	A number of threats involving contractor activities, upset conditions, kiln spotter activities, pedestrians performing tasks like transferring wrap, kiln strips, tallying.				
Consider add-on strobe light	A number of threats involving contractor activities, upset conditions, kiln spotter activities, pedestrians performing tasks like transferring wrap, kiln strips, tallying.	This is a degradation factor control for the barrier "Close off sections of the yard (using barriers - beams, piping on stands, pickups, sandwich boards) to perform that task and indicate that someone is working there"			
Develop alternate check in location for service providers (mill stores)	Service providers/vendors ME (e.g., delivery to mobile shop, fuel, custodians, parts)	This is a degradation factor control for the barrier "Escorted by personnel that are responsible for contractor. Increased interaction and examination prior to coming onsite"			

Barrier	Threat or	Comment			
	Consequence				
Consider add-on display boards	A number of threats	This is a degradation factor			
or technology that could be	involving contractor	control for the barrier			
used to populate messages	activities, upset	"Close off inside storage			
(inside forklift cabin) (e.g., man	conditions, kiln	(using barriers - beams,			
on ground in specific shipping	spotter activities,	piping on stands, pickups,			
area). This would ensure	pedestrians	sandwich boards) to			
everyone is getting same	performing tasks like	perform that task and			
message. Could be	transferring wrap,	indicate that someone is			
acknowledged and cleared and	kiln strips, tallying.	working there"			
updated when work is					
complete. (e.g., storyboards)					
Consider covered waiting area	Lumber truck drivers	This is a degradation factor			
instead; lumber truck drivers	becoming	control for the barrier			
enter secured area while their	pedestrians (during	"Additional			
truck is being loaded	lumber truck loading,	communications, like			
	tarping)	sandwich board, that			
		indicates pedestrian is on			
		ground"			
Consider if cell phones could be	A number of threats	This is a degradation factor			
strategically used to enhance	involving contractor	control for the barrier			
communication; while cell	activities, upset	"Close off inside storage			
phone use is prohibited,	conditions, kiln	(using barriers - beams,			
examine if they could be	spotter activities,	piping on stands, pickups,			
leveraged (with proper training	pedestrians	sandwich boards) to			
and use guidelines)	performing tasks like	perform that task and			
	transferring wrap,	indicate that someone is			
	kiln strips, tallying.	working there"			
Consider limiting forklift to	A number of threats	This is a degradation factor			
have right of way to specific	involving contractor	control for the barrier			
areas of yard. Give workers	activities, upset	"Coaching and direction to			
right of way in crosswalks.	conditions, kiln	communicate ongoing work			
	spotter activities,	by ME in area and			
	pedestrians	communication with ME"			
	performing tasks like				
	transferring wrap,				
	kiln strips, tallying.				

 Table 12. Potential administrative controls identified in ME-PI bow tie workshop continued

Barrier	Threat or	Comment			
	Consequence				
Consider providing a "cheat	A number of threats	This is a degradation factor			
sheet" to new hires that	involving contractor	control for the barrier			
explains what the terminology	activities, upset	"Ensuring that proper radio			
means	conditions, kiln	contact is used and			
	spotter activities,	established; call in"			
	pedestrians				
	performing tasks like				
	transferring wrap,				
	kiln strips, tallying.				
Consider providing site map to	A number of threats	This is a degradation factor			
new hires and visitors to help	involving contractor	control for the barrier			
educate regarding zones and	activities, upset	"Ensuring that proper radio			
areas and key information	conditions, kiln	contact is used and			
needed and ensure personnel	spotter activities,	established; call in"			
are using same language	pedestrians				
	performing tasks like				
	transferring wrap,				
	kiln strips, tallying.				
Consider providing radio	A number of threats	This is a degradation factor			
training in orientation	involving contractor	control for the barrier			
	activities, upset	"Ensuring that proper radio contact is used and			
	conditions, kiln				
	spotter activities, pedestrians	established; call in"			
	performing tasks like				
	transferring wrap,				
	kiln strips, tallying.				
Plan a tour/drive-around when	A number of threats	This is a degradation factor			
beginning shift. Gain situational	involving contractor	control for the barrier			
awareness - tour yard,	activities, upset	"Close off sections of the			
complete observations to	conditions, kiln	yard (using barriers -			
examine what is currently	spotter activities,	beams, piping on stands,			
happening and understand	pedestrians	pickups, sandwich boards)			
current status.	, performing tasks like	to perform that task and			
	transferring wrap,	indicate that someone is			
	kiln strips, tallying.	working there"			

Barrier	Threat or Consequence	Comment
Improve lighting	Kiln spotter conducting kiln activities	This is a degradation factor control for the barrier "Spotter conducts work while in forklift"
Improve signage directing drivers	Residual trucks driving through yard	This is a degradation factor control for the barrier "Maps"
Enhance pre-shift communication. Sign off for next shift (including if there are any upset conditions). Review of barrier availability and ensure there is redundancy, and purchase more if needed. Consider adding this item to the monthly inspection form to check.	A number of threats involving contractor activities, upset conditions, kiln spotter activities, pedestrians performing tasks like transferring wrap, kiln strips, tallying. Pedestrians in car loading area (finished lumber onto railcars) (e.g., scanning, strapping, tallyman)	This is a degradation factor control for the barrier "Close off sections of the yard (using barriers - beams, piping on stands, pickups, sandwich boards) to perform that task and indicate that someone is working there" This is a degradation factor control for the barrier "Close off sections of the yard (using barriers - beams, piping on stands, pickups, sandwich boards) to perform that task and indicate that someone is
Consider adding signage stating and reminding that ME has right of way in a given area	Pedestrian activity at mobile shop, pre-and post-shift, fueling, mechanics, inspections, steam cleaning, tire deliveries, adjacent parking lot	working there" This is a degradation factor control for the barrier "Designated walkway for pedestrians"

 Table 12. Potential administrative controls identified in ME-PI bow tie workshop continued

Barrier	Threat or	Comment
	Consequence	
Consider developing a safety video including drone footage; provide in shipping office, beforehand on tablet, or online. Provided if new driver.	A number of threats including: - External Authorized Site Visitors for Tour (e.g., Aon, WorkSafeBC, vendors), - Residual trucks driving through yard, and - Lumber truck drivers becoming pedestrians (during lumber truck loading, tarping	This is a degradation factor control for the barrier "Safe work procedures (SWPs)"
Consider updating snow removal procedures to indicate where snow piles be placed	ME performing other tasks outside of routine/normal operating areas (intermittent/non- routine activities) (e.g., snow clearing, sanding, graders, deliveries, water trucks for dust mitigation)	

Barrier	Threat or	Comment
	Consequence	
Review and consider SWPs:	Lumber truck drivers	
directions for driver to stay in	becoming	
front of truck in designated	pedestrians (during	
area (could be rest area) or	lumber truck loading,	
remain in truck (depending on	tarping)	
company policy)		
Use alternate barrier (e.g.,	A number of threats	This is a degradation factor
brow logs, lumber packages w/	involving contractor	control for the barrier
spray painted "barrier")	activities, upset	"Close off sections of the
	conditions, kiln	yard (using barriers -
	spotter activities,	beams, piping on stands,
	pedestrians	pickups, sandwich boards)
	performing tasks like	to perform that task and
	transferring wrap,	indicate that someone is
	kiln strips, tallying.	working there"
Consider wearing of high-	Pedestrian activity at	This is a degradation factor
visibility apparel	mobile shop, pre-and	control for the barrier
	post-shift, fueling,	"Designated walkway for
	mechanics,	pedestrians"
	inspections, steam	
	cleaning, tire	
	deliveries, adjacent	
	parking lot	
Use QR (quick response) codes	Residual truck drivers	This is a degradation factor
for onboarding and site visits	(sawdust, chips)	control for the barrier
	becoming	"SWPs: driver in designated
	pedestrians when	area or remain in truck
	performing tasks	(depending on company policy)"
Seek capital to re-route	Pedestrian in yard	These are degradation
pedestrians to a more practical	performing duties	factor controls for the
crossing point.	during upset	barriers
	conditions	"Consider alternate routes,
Seek 3rd party or outside set of		if possible, particularly
eyes to help identify better		during peak traffic times"
route for through traffic		and "Minimize traffic
		through parking lots (do not
		use parking areas for
		through traffic"

Potential administrative barriers with ISD overtones that were identified in the workshop

are outlined in Table 13.

Barrier	Comment
Consider looking for different crossing point that has less traffic; elevate or relocate.	If it was elevated and the potential for ME-pedestrian interaction was eliminated, would be ISD (minimization).
Consider improved electronic maintenance tracking system and automation of process for pre-trip inspections to prevent mechanical malfunction of ME. An improved tracking system may address current challenges with interface of machine and in-house program.	This is considering the principle of simplification and reducing human error by improving maintenance system.
Consider add-on display boards or technology that could be used to populate messages (inside forklift cabin) (e.g., man on ground in specific shipping area). This would ensure everyone is getting same message; could be acknowledged, cleared, and updated when work is complete, similar to storyboards.	This is considering the principle of simplification and reducing human error by improving communication interfaces.

Table 13. Potential administrative barriers with ISD overtones identified in ME-PI bow tie
workshop

Following the workshop, there were areas identified that require some additional input

from industry including:

- Analysis of the threat "Unauthorized personnel passing at rail,"
- Additional input on the barrier "Trucks escorted to loading area" to identify if

and how this barrier is relevant for the threat "Lumber truck drivers becoming

pedestrians (during lumber truck loading, tarping) "; describe the barrier and how it prevents drivers from becoming pedestrians, and

 Due to time constraints, the mitigation barriers for the consequences were not analyzed with respect to degradation factors and controls; based on previous bow tie analyses completed by the wood pellet industry, examples of potential degradation factors and controls were added (by B. Laturnus). Additional input is needed from the sawmill stakeholders to complete the analysis of the mitigation barriers.

#### 4 LITERATURE REVIEW OF ME-PI HAZARDS IN OTHER INDUSTRIES

A literature review on mobile equipment and pedestrians in industrial settings was completed to learn about how other industries are addressing and managing the ME-PI risk and identify any potential approaches for risk reduction in the sawmill application. Using Google Scholar, "industrial mobile equipment pedestrian safety" was searched and publications from 2000 to present were included.

Wilbanks et al. (2022) studied workers' experience and perception of motion warning devices on forklifts. The study considered tonal backup alarms as well as blue safety lights. While there was no significant difference in workers' satisfaction with these devices, it was found that having forward motion warning devices is also desired. The study also noted that broadband alarms should be further investigated, as they regarded as a superior alarm technology. The preference of broadband alarms over tonal alarms is also outlined in WorkSafeNB (2018). In the ME-PI bow tie workshop, the type of alarm was not specified (whether it is tonal or broadband). It is recommended that operations determine if the current ME alarms use tonal technology, and if so, investigating and considering broadband technology for this application. This is an administrative control; is it requires human input through the interpretation and reaction of the pedestrian.

Guenther and Salow (2012) outline an operator assistant system that includes collision avoidance, guidance for road departure, reversing and path following. The system outlined uses audible warnings for the operator to trigger a reaction. This is an administrative control as it requires action on the part of the ME operator.

## INTERNAL USE ONLY

Horberry et al. (2003) outline a number of traffic engineering changes that could be considered to address ME-PI risk. These measures have been categorized in Table 14 with

respect to the hierarchy of controls.

Table 14. Traffic engineering approaches from Horberry et al. (2003) categorized with respect	
to the hierarchy of controls.	

Control	Type of Control
Segregate and separate ME and pedestrians by closing off certain areas to either ME or pedestrians.	ISD or administrative (This depends on the manner by which areas are closed off – if it is achieved by designing areas so it is impossible for the ME to enter the pedestrian space and vice versa, it is ISD. If it is achieved by procedural means, it is administrative.)
Reduce pinch points, which would create more separation between ME and pedestrians (e.g., remove obstructions from aisles, widen roadways and intersections).	ISD (moderation)
Redesign pedestrian workspace to reduce ME traffic (e.g., replace forklift by adding hand pallet movers, have temporal separation where forklifts cannot enter when pedestrians are present).	ISD (substitution) and administrative (Replacing any ME with a pedestrian operated activity is substitution. Scheduling so ME and pedestrians are not in the workspace at the same time is administrative).
Implement grade separation (e.g., pedestrians use elevated paths and are separated from ME).	ISD (minimization)
Install barriers or guardrails between ME and pedestrians if the same route must be used.	Passive engineered
Clearly mark walkways and ensure unobstructed.	Administrative

HSE (2012) outlines a number of measures to incorporate, many of which were identified during the bow tie analysis workshop. This publication recommends mapping ME and

pedestrian movements and paths on a plan, which would clarify and visualize where pedestrians and ME interact. This may be a process that a facility may want to conduct, as it may help identify any opportunities to re-route traffic or improve site design.

Michael and Gorucu (2020) discuss injuries caused by powered industrial trucks (PITs), which includes pallet jacks and forklifts. While training and safe work procedures is identified as an important measure, an emphasis is placed on improved layout planning for sites.

### 5 **RECOMMENDATIONS**

Based on the evaluation completed within the scope of this overview report, additional areas for further work in ME-PI risk reduction include the following:

- Finish bow tie analysis of the log yard (hazard "Mobile equipment-pedestrian interface within log activities").
- Complete a bow tie analysis on evaluating the hazard "Mobile equipmentpedestrian interface within production and storage indoors."
- Evaluate the threat associated with high material inventory ("High rough or finished inventories reduces visibility and maneuverability in yards") that was identified by a workshop participant.
- Consider the areas for improvement outlined in Section 3.5 and examine the implementation and feasibility of ISD options first, followed by passive engineered, active engineered, and administrative controls.
- Complete an ISD workshop to identify opportunities to incorporate ISD into facilities.
- Conduct research into best practices and approaches used in other sectors and industries (e.g., airports, construction, mining, trucking, and warehousing) where the ME-PI is very prevalent to identify lessons learned and any strategies that could be evaluated and/or adopted (FAA, 2002).

# INTERNAL USE ONLY

- Develop a site map of ME-PI risk, comparable to a dust accumulation diagram used in combustible dust hazard management. Use colour coding to indicate site areas that have minimal, moderate, and high ME-PI risk.

### 6 CONCLUSIONS

The mobile equipment pedestrian interface hazard in sawmills was examined using bow tie analysis. There were 28 different threats identified in the bow tie analysis for the lumber activities that involve a broad range of different pedestrians and mobile equipment operators. Most barriers currently being used to manage ME-PI risk are administrative controls; there is an opportunity to explore the other controls that are higher in the hierarchy of controls, namely ISD, active engineered and passive engineered. Frequently used barriers are administrative controls such as closing off sections of the yard while personnel are working in the area, procedures for the removal of hearing protection while working in the yard and wearing of high-visibility PPE. During the workshop, there were numerous areas for improvement that were identified and potential approaches to reduce ME-PI risk were discussed, including reconfiguring aspects of the site to improve movement paths for both pedestrians and mobile equipment. Recommendations for future work include completing bow tie analyses for log yard activities, as well as production and storage indoors.

#### REFERENCES

Amyotte, P. and Khan, F. (2020). The role of inherently safer design in process safety. *Canadian Journal of Chemical Engineering*. 99 (4), 853-871.

BCFSC (British Columbia Forest Safety Council). (2022). Mobile Equipment-Pedestrian Interface Safety. Last retrieved May 26, 2022, from <u>https://www.bcforestsafe.org/resource/mobile-equipment-pedestrian-interface-safety/</u>

CCPS/EI (Center for Chemical Process Safety/Energy Institute). (2018). *Bow Ties in Risk Management: A Concept Book for Process Safety*. Wiley, New York, NY/London, UK.

FAA (Federal Aviation Administration). (2002). Report to Congress: Injuries and Fatalities of Workers Struck by Vehicles on Airport Aprons. Last retrieved May 26, 2022, from <u>https://www.faa.gov/airports/resources/publications/reports/media/vehicle\_injuries.p</u> df

Guenther and Salow (2012). Collision avoidance and operator guidance – Innovating mine vehicle safety. Last retrieved May 26, 2022, from <a href="https://www.qmihsconference.org.au/wp-content/uploads/qmihsc-2012-writtenpaper-guenther-salow.pdf">https://www.qmihsconference.org.au/wp-content/uploads/qmihsc-2012-writtenpaper-guenther-salow.pdf</a>

Horberry, T., Larsson, T., Johnston, I., Lambert, J. (2003). Forklift safety, traffic engineering and intelligent transport systems: a case study. *Applied Ergonomics*. 35(6), 575-81.

# INTERNAL USE ONLY

HSE (Health and Safety Executive). (2012). Health and safety in sawmilling. Last retrieved May 26, 2022, from <a href="https://www.hse.gov.uk/pubns/priced/hsg172.pdf">https://www.hse.gov.uk/pubns/priced/hsg172.pdf</a>

Kletz, T.A. and Amyotte, P.R. (2010). *Process plants: A Handbook for Inherently Safer Design (2<sup>nd</sup> ed.)*. CRC Press/Taylor & Francis, Boca Raton, FL.

Michael, J. and Gorucu, S. (2020). Analysis of Forklift and Pallet Jack Injuries in Wood-Related Industries. *Forest Products Journal*. 70 (4), 403–408.

WorkSafeNB. (2018). Broadband back-up alarms: new technology offers an alternative to traditional tonal alarms. Last retrieved May 26, 2022, from <u>https://www.worksafenb.ca/about-us/news-and-events/campaigns-and-</u> <u>initiatives/broadband-back-up-alarms-new-technology-offers-an-alternative-to-</u> traditional-tonal-alarms/

Wilbanks, D., Kilpatrick, R., Abulhassan, Y. (2022) Key stakeholder perceptions of select forward mobile equipment pedestrian alarms. *Journal of Safety Research*. 80, 408–415

## **APPENDIX A: BARRIER TYPE COUNT REPORT**

# Table A-1. Barrier type count report from BowTieXP with barrier type based on the hierarchy of controls for the ME-PI bow tie analysis

ME-PI	<no value<br="">Assigned&gt;</no>	Administrative	Active Engineered	Inherently Safer Design	Passive Engineered	Administrative with ISD Overtones	Potential Administrative	Potential Active Engineered	Potential Passive Engineered	Potential Inherently Safer Design	Potential Administrative w/ ISD overtones
Mobile equipment-											
pedestrian interface											
within lumber											
activities / Mobile											
equipment-											
pedestrian incident											
Threats											
Mechanical		42	2						1		1
malfunction (brake											
failure, driveshaft,											
e.g.) and that causes a											
runaway forklift											
Pedestrian crossing to		57			5	7	6	4	1	2	10
walk from one area to											
another in designated											
walkway (from											
parking lot to planar)											
Yard Pedestrian (e.g.,		71				3	17		2		7
in yard doing clean up,											
scanning loads,											
inventory,											
maintenance, kiln											
attendant, kiln											
spotting, strip											
machine) outside of											
designated area due											

to performing tasks/duties										
Pedestrian in yard performing duties during upset conditions (e.g., millwright, cleanup, spilled load, electrician, HD mechanic, maintenance,	7	1			3	22		2		5
pipefitter, etc.)										
Pedestrian in yard from public (e.g., walking trails)				1			1			
Contractors (service contractors working on rail, mechanical, electrical, CN Rail, renovators)	4	0			2	11		2		2
Contractors for longer term capital projects	3	4			2	10		1		1
Service providers/vendors ME (e.g., delivery to mobile shop, fuel, custodians, parts)	3	7			1	1				1
Residual truck drivers (sawdust, chips) becoming pedestrians when performing tasks (e.g., tarping station, ropes, loading	2	7			2				1	2

at bins, discussions while entering office)						
Pedestrians in car loading area (finished lumber onto railcars) (e.g., scanning, strapping, tallyman)	13		1	8	1	1
Pedestrians near rails performing maintenance	14		1	7	1	1
Unauthorized personnel passing at rail	21		1	4		
Forklift operators become pedestrians when getting out of forklift to perform duties, like blocking, setting up the load, dropped board pick up)	26		1	5		
Lumber truck drivers becoming pedestrians (during lumber truck loading, tarping)	20		1	5		2
Residual trucks driving through yard	31		1	7		
During an evacuation (e.g., fire, other emergency), all personnel would be leaving at nearest exit into the yard	11		1			

		1					1
ME performing other	11			1			
tasks outside of							
routine/normal							
operating areas							
(intermittent/non-							
routine activities)							
(e.g., snow clearing,							
sanding, graders,							
deliveries, water							
trucks for dust							
mitigation)							
Pedestrian activity at	46		6	4	2	2	5
mobile shop, pre-and							
post-shift, fueling,							
mechanics,							
inspections, steam							
cleaning, tire							
deliveries, adjacent							
parking lot							
Employee parking	6		1	2			
lots: snow clearing,							
sanding, chip trucks -							
could be main access							
to finished yard							
Wash bay area -	15		3		1	1	
blowdown activities -			-				
forklifts and all ME							
Internal Company	10			2			
Authorized Site							
Visitors							
External Authorized	12			2			
Site Visitors for Tour				-			
(e.g., AON, WSBC,							
vendors)							
venuorsj							

Small forklifts inside						
building			_			
Lumber or	12		3	7		1
consumable storage						
indoors/sheds -						
pedestrians inside						
performing activities						
(e.g., transferring						
wrap, kiln strips,						
tallying)						
Forklift conducting	59		3	18	2	2
activities (e.g., pulling						
load) and causes						
upset condition (e.g.,						
knocks over load) and						
pedestrian (e.g., in						
bay area) is in area						
Kiln spotter	74		3	12	3	
conducting kiln						
activities						
Personnel could have	32		2	4	1	
medical						
emergency/be in						
medical distress and						
could have runaway						
ME						
High rough or finished						
inventories reduces						
visibility and						
maneuverability in						
yards						
Consequences						

Harm to personnel: 26   1   1   1   1   1   1   1   1   1			T				
personnelII <thi< th="">III<!--</td--><td>Harm to personnel:</td><td>26</td><td></td><td></td><td>1</td><td></td><td></td></thi<>	Harm to personnel:	26			1		
Business impacts: reputation, employee morale, employee retention, business interruption Mobile equipment- pedestrian interface within production and storage indoors / Mobile equipment- pedestrian interface within log activities / Mobile equipment- pedestrian incident Threats Log truck drivers getting out of truck and becoming pedestrians (e.g., pulling down stakes, trialer hoists, may be getting out while being loaded/unloading areas, dewrapping,							
reputation, employee morale, employee retention, business interruption Mobile equipment- pedestrian incredee within production and storage indoors / Mobile equipment- pedestrian incredee within log activities / Mobile equipment- pedestrian interface within log activities / Mobile equipment- pedestrian interface within log activities / Mobile equipment- pedestrian incredee within log activities / Mobile equipment- pedestrian incred	•						
morale, employee retention, business interruption Mobile equipment- pedestrian interface within production and storage indoors / Mobile equipment- pedestrian incident Threats New Threat Mobile equipment- pedestrian interface within log activities / Mobile equipment- pedestrian interface within log activities / Mobile equipment- pedestrian interface within log activities / Mobile equipment- pedestrian incident Threats 1 Thr	Business impacts:	26					
retention, business interruption Mobile equipment- pedestrian interface within production and storage indoors / Mobile equipment- pedestrian incident Threats New Threat Mobile equipment- pedestrian interface within log activities / Mobile equipment- pedestrian incident Threats Mobile equipment- pedestrian incident Mobile equipment- pedestrian in	reputation, employee						
interruptionImage: second	morale, employee						
Mobile equipment- pedestrian interface within production and storage indoors / Mobile equipment- pedestrian incident       Image: Constraint of the co	retention, business						
pedestrian interface within production and storage indoors / Mobile equipment- pedestrian incident       Image: Constraint of the constr	interruption						
within production and storage indoors / Mobile equipment- pedestrian incidentImage: second	Mobile equipment-						
and storage indoors / Mobile equipment- pedestrian incident       Image: storage indoors / Mobile equipment- pedestrian interface       Image: storage indoors / Mobile equipment- pedestrian incident       Image: storage indoors / Mobile equipment- Mobile equipment- Mobile equipment- pedestrian incident       Image: storage indoors / Mobile equipment- Mobile equipment-<	pedestrian interface						
Mobile equipment- pedestrian incidentImage: second	within production						
pedestrian incidentImage: second	and storage indoors /						
Threats       Image: Constraint of the second	Mobile equipment-						
New Threat       Image: constraint of the second seco	pedestrian incident						
Mobile equipment- pedestrian interface within log activities / Mobile equipment- pedestrian incident       Image: Construct of the second	Threats						
pedestrian interface within log activities / Mobile equipment- pedestrian incidentImage: second se	New Threat						
within log activities / Mobile equipment- pedestrian incidentImage: second	Mobile equipment-						
Mobile equipment- pedestrian incidentImage: second	pedestrian interface						
pedestrian incidentImage: second	within log activities /						
ThreatsImage: Constraint of the second s	Mobile equipment-						
Log truck drivers 4 4 1 1 1 4 4 4 4 4 4 5 5 6 6 6 6 6 6 6 6 6 6 6 6	pedestrian incident						
getting out of truck and becoming pedestrians (e.g., pulling down stakes, trailer hoists, may be getting out while being loaded/unloading areas, dewrapping,	Threats						
getting out of truck and becoming pedestrians (e.g., pulling down stakes, trailer hoists, may be getting out while being loaded/unloading areas, dewrapping,	Log truck drivers	4	1	1			
and becoming	_						
pedestrians (e.g., pulling down stakes, trailer hoists, may be getting out while being loaded/unloading areas, dewrapping,							
pulling down stakes,         trailer hoists, may be         getting out while         being         loaded/unloading         areas, dewrapping,	_						
trailer hoists, may be getting out while being loaded/unloading areas, dewrapping,							
getting out while being loaded/unloading areas, dewrapping,							
being loaded/unloading areas, dewrapping,	-						
loaded/unloading areas, dewrapping,							
areas, dewrapping,	-						

removing flags, walk around checks)						
Scaler and helper						
banding the load and						
log truck driving off						
Pedestrian activity at						
mobile shop, pre-and						
post-shift, fueling,						
mechanics,						
inspections, steam						
cleaning, tire						
deliveries, adjacent						
parking lot						
Sample yard (scalers,						
loaders and						
Letourneau(s)/Wagne						
r (large loader)).						
Proximity in sample						
yard: spreading						
sample and						
pedestrian nearby						
skid						
Pedestrians coming						
into log yard (daily						
inspections,						
inventory,						
maintenance,						
supervisors doing						
observations)						
ME performing other						
tasks outside of						
routine/normal						
operating areas						

		r				r				
(intermittent/non-										
routine activities)										
(e.g., snow clearing,										
sanding, graders,										
deliveries, water										
trucks for dust										
mitigation, dump										
trucks, gravel trucks,										
low bed)										
Internal Company										
Authorized Site										
Visitors (incl. log										
buyers)										
External Authorized										
Site Visitors for Tour										
(e.g., AON, WSBC,										
vendors, log buyers)										
Loaders: ME										
becoming pedestrians										
- greasing, pull cables										
Log yard cleanup -										
drive around in trucks,										
but getting in and out										
of truck to pick up										
debris, log chunks										
Overflow inventory										
from lumber yard -										
, ME less familiar with										
area driving through										
and may be less										
aware of activities in										
area										
Moving trucks in log										
yard (residual, log,										
, , , , ,	1	L	1	l	1	1	l	l	1	

civilians/public using						
scale)						
Service						
providers/vendors						
(e.g., delivery to						
mobile shop, fuel,						
custodians, parts,)						
In sample yard:						
spreading sample and						
pedestrian nearby						
skid						
Wash bay area -						
blowdown activities -						
logging trucks and						
other ME						
Mechanical						
malfunction (brake						
failure, driveshaft,						
e.g.) and that causes a						
runaway of any ME in						
yard						
Pedestrian crossing to	3		1			
walk from one area to						
another in designated						
walkway (from scale						
shack to sample yard)						
Pedestrian in yard						
from public (e.g.,						
walking trails)						
Contractors						
(engineers,						
maintenance)						
Residual truck drivers						
(sawdust, chips)						
(sawaust, chips)						

Traffic congestion at											
two-way scale - log											
trucks in proximity to											
scalers											
Area in yard that											
personnel are allowed											
to pick discarded											
material (firewood)											
Inventory: start to											
new and must tag it -											
spray paint/tag rows -											
high stacker operator											
or scalers becomes											
pedestrian.											
		851	2	1	7	49	156	5	20	6	41
	Total	1138									

This page is left intentionally blank